Halloween ABC Match Up Cards



- Print up on white card stock.
- Trim the ABC cards and picture cards.
- Lay the ABC cards out on a table and have children match the pictures with the letter they start with.


Example:


Letter A a: apple, airplane Letter B b: bat, broom, etc.


(Words of each item can be printed on the back. After printing up the picture cards, turn the sheet over and print the words on the back).


Additional idea: Use cards and have children practice writing the words on paper.


1 - 2 - 3 Learn Curriculum
























broom airplane

dinosaur

cat

dog

cider





fish

earth

heart

ghost

hat

gorilla





jellybeans


ice cream ice skates

lemonade

kids

leaf

kite



princess

octopus


pumpkin

orange

nose mittens

nest

milk



rainbow queen

rose


quarter

turtle

star

train

swing



vacuum umbrella


volcano unicorn

хгау

wagon

xylophone

watermelon



Graphics Used: "Annie Lang images included with permission <u>www.anniethingspossible.com</u>"

Graphics Factory

iclipart.com



yarn

zipper

уо уо