
This is how I Brush my Teeth


Print up on white card stock.

Color

Cut on dotted line.


Cut out toothbrush and glue onto page on hand.





1 - 2 - 3 Learn Curriculum

cut



My Tooth Brushing Chart

Brush your teeth in the morning.
Brush your teeth at night.
Mark your chart when you are done.
When your teeth are nice and bright!






Sunday	Monday	Tuesday	Wednesday	Thursday	Friday	Saturday
()		()	S	()	\\\\\\\\\\\\\\\\\\\\\\\\\\\\\\\\\\\\\\	S
(S	(S	()		()	* ***********************************	S

Name

Color in the tooth or put a sticker on the calendar each time you brush your teeth.



Dental Headband

- One sheet per child
- Print up on white card stock.
- Have children color or paint.
- Cut out both strips.
- Connect both strips to make a band.
- Fit to child's head and staple together to form a hat.
- If needed, for additional strip, cut a strip from another sheet of card stock.











Graphics used: Graphics Factory





I eat healthy foods and brush my teeth for a happy smile!

